FANATEC

WORLD CHALLENGE

POWERED aws

TEAM MANAGERS' BRIEFING HOCKENHEIM 2022

RACE DIRECTOR RADIO

- Race Control frequency : Race Control 7: 468.1875
 - TEST 10 to 15 minutes before each session
 - 1st session of the day, answer "ok" + car # on the team messaging
 - For a test or an issue contact the Pit Lane manager Ghislain



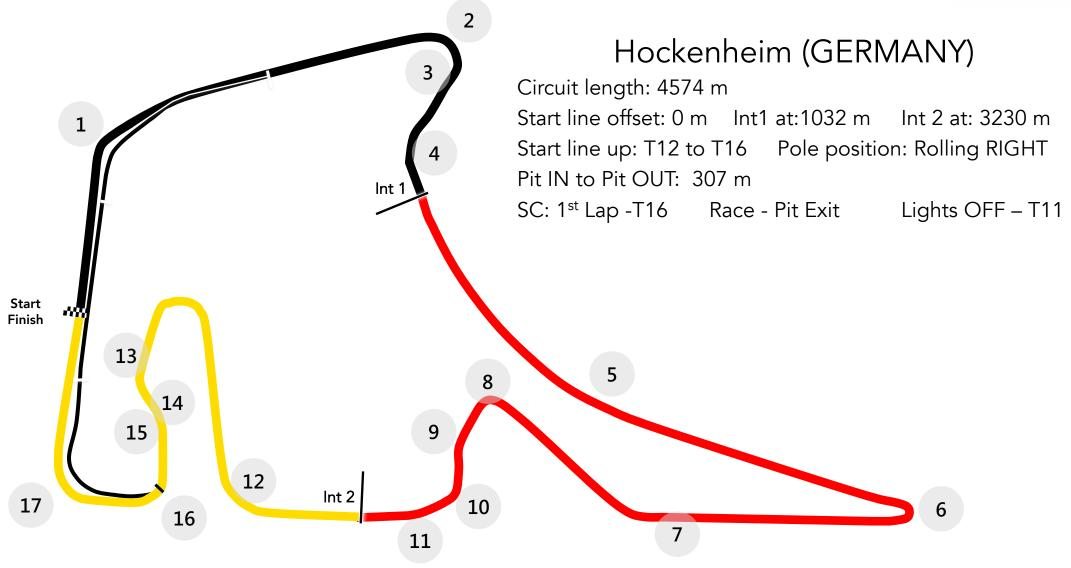






TRACK MAP





AOTORSPORTS GROUP

START AND FINISH LINE




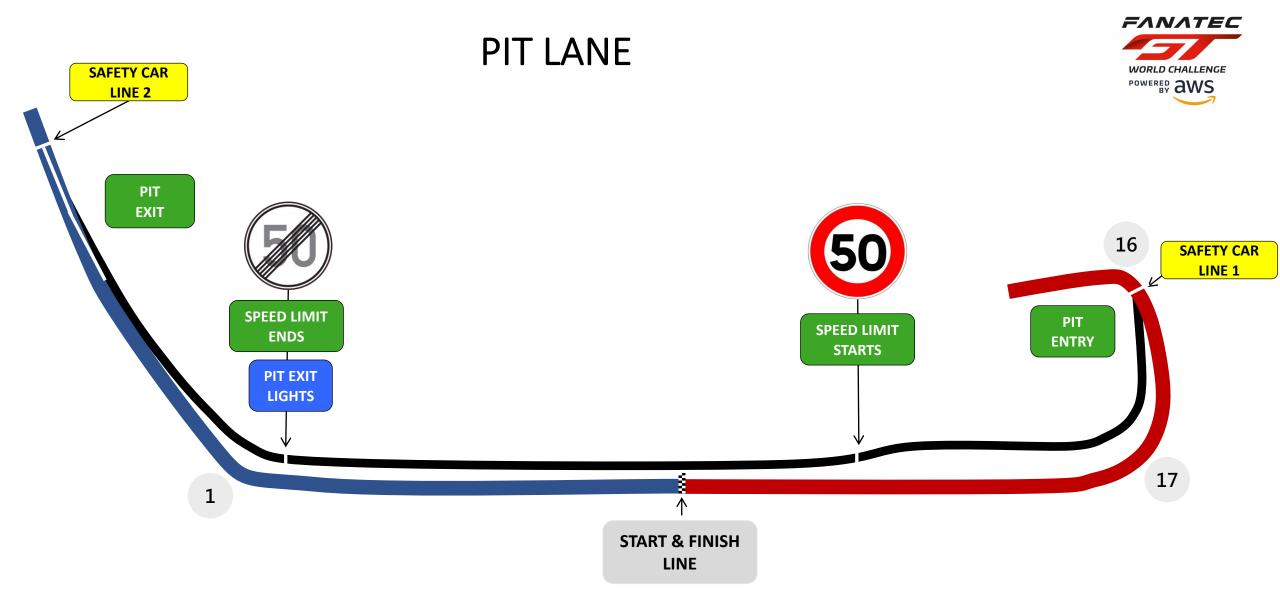




SIGNALLING AREA








STOP AND GO – TIME PENALTY is in front of your pit garage, controlled by the team




PIT ENTRY







PIT ENTRY SPEED LIMIT




FANATEC

WORLD CHALLENGE









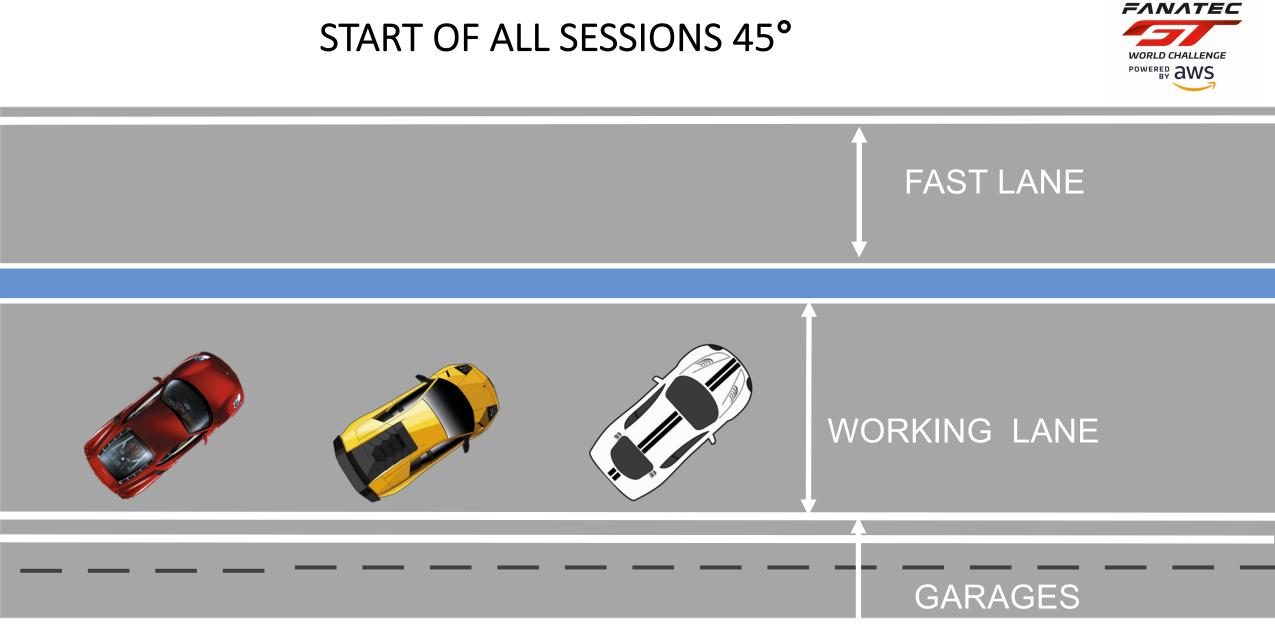








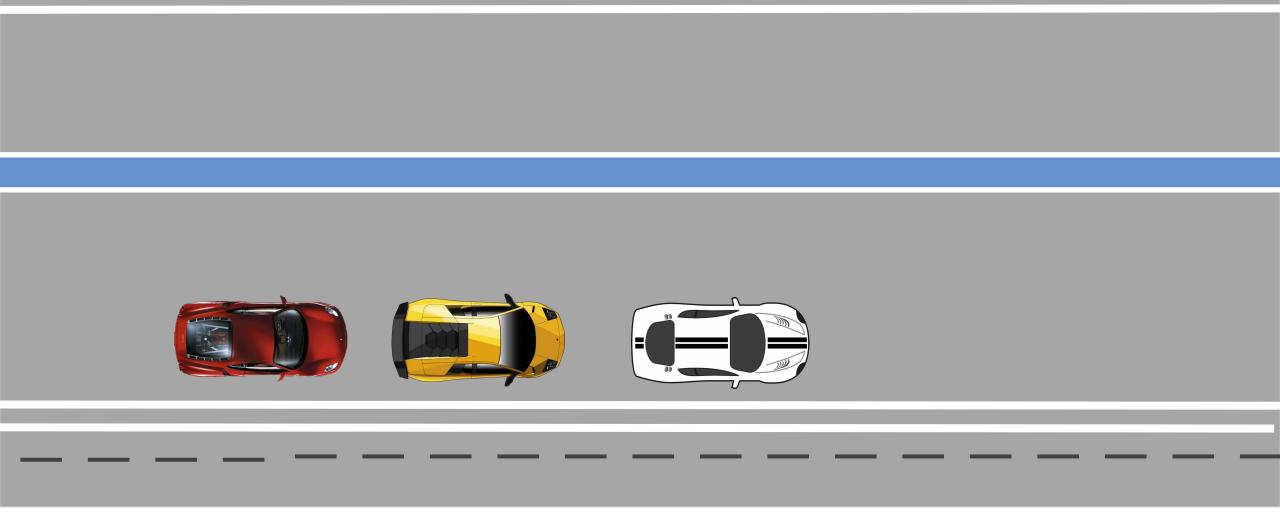




SRO










PIT EXIT SPEED LIMIT








PIT EXIT WHITE LINE

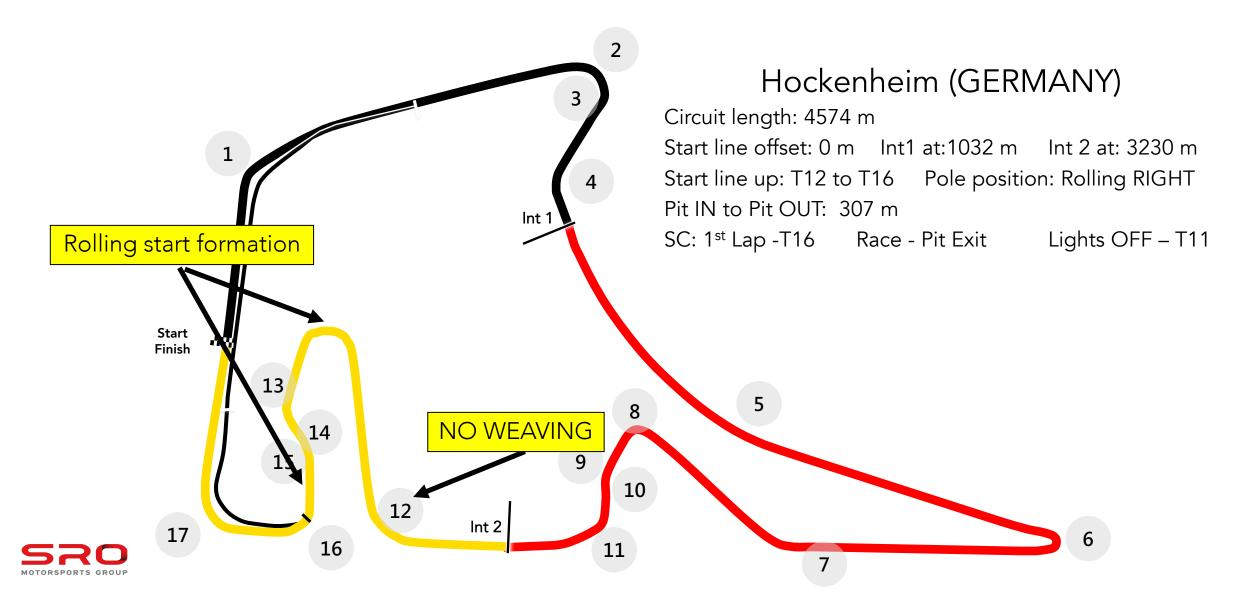






ROLLING START





ROLLING START FORMATION

RAVENOL



25 Baden-V/u

OCKENHEIMRIN

001 000 001 000

Exit turn 17 the leader increases slowly the speed to 110 Km/Hr

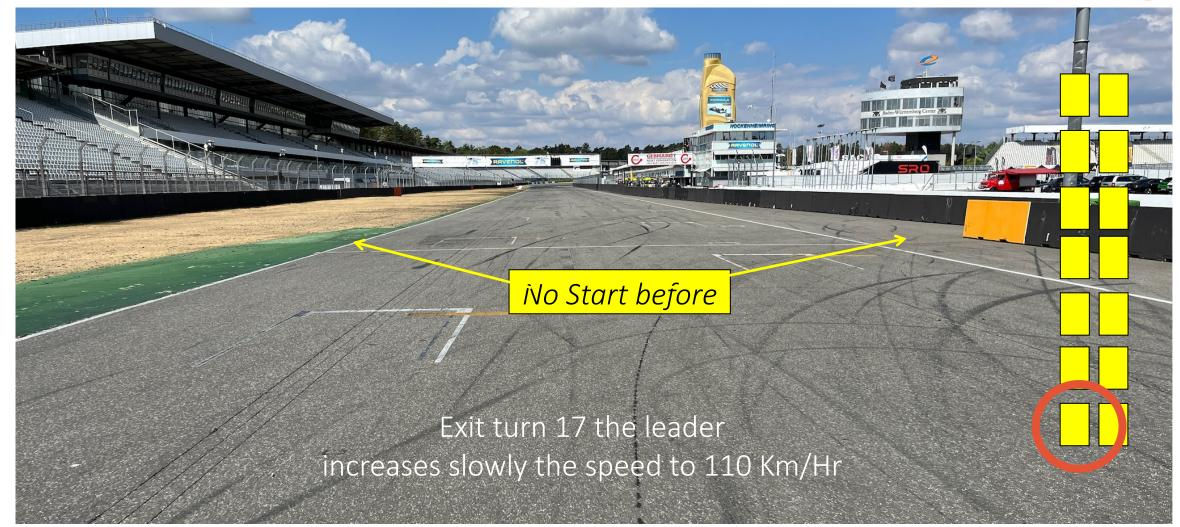


ALLER AND ALLER ALLER

ALL AN

ROLLING START

































IN CAR MARSHALLING SYSTEM



For the FCY and SC procedures the IN CAR MARSHALLING SYSTEM has priority on the flags

On screen general info: YELLOW FLAGS /sector - RED - FCY (10 sec countdown) – SC – GREEN

On track Individual info: Warning flag, Blue Flag









Speed 80 Km/Hr – NO weaving (Zig Zag)

(Yellow Blinking)

FCY followed by SC except during the three 1st laps where it will directly SC

SC gets the leader during the FCY

Countdown 20 seconds – marshalling system

- At 10 sec boards & lights No overtaking
- At 0 sec yellow flags & all cars at 80 Km/Hr
- RESTART on short notice 5, 4, 3, 2, 1 GREEN





SAFETY CAR (SC)



- The SC will come on track during the FCY without lights.
- SC gets the leader. If necessary it will overtake cars.
- No weaving, to avoid contact while the SC is overtaking

"SC procedure"



- the SC will turn on its lights, all marshal posts will swap the FCY boards to SC
- All cars, in single file, must increase their speed to catch up the group
- End of procedure: "SC in this lap"

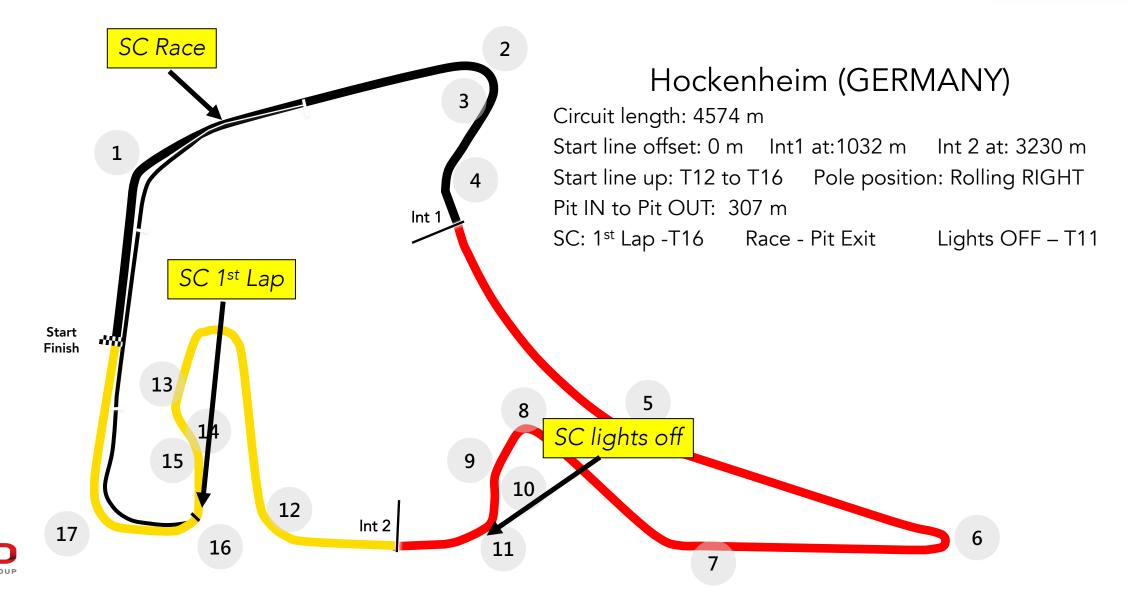
"SC lights off" – all signalling removed

"Green" -- no overtaking prior to pass the line



SAFETY CAR





PIT EXIT LIGHTS DURING SC



Pit exit light remain GREEN

When the SC will pass the FINISH LINE, the pit exit light will turn **RED**

When last car in the group behind SC passes pit exit, the light will turn **GREEN** again



RED FLAG PROCEDURE



Slow down to 80 Km/Hr - NO overtaking – drive to pit lane

Clock will NOT stop (neither for qualifying nor for the race)

Race: - line up red line (start line) or follow the SC

- Order as when the red flag was declared
- Parc-Fermé conditions on the grid teams and officials ONLY
- Restart behind SC

If you enter the pits after the red flag: restart one lap later









- At ALL TIMES: displayed to a driver leaving the pits if traffic is approaching on the track.
- During PRACTICE: a faster car is close behind you and is about to overtake you.
- During the RACE: shown to a car about to be lapped, the driver concerned must allow the following car to pass at the earliest opportunity.



SAFE POSITIONS FOR CARS

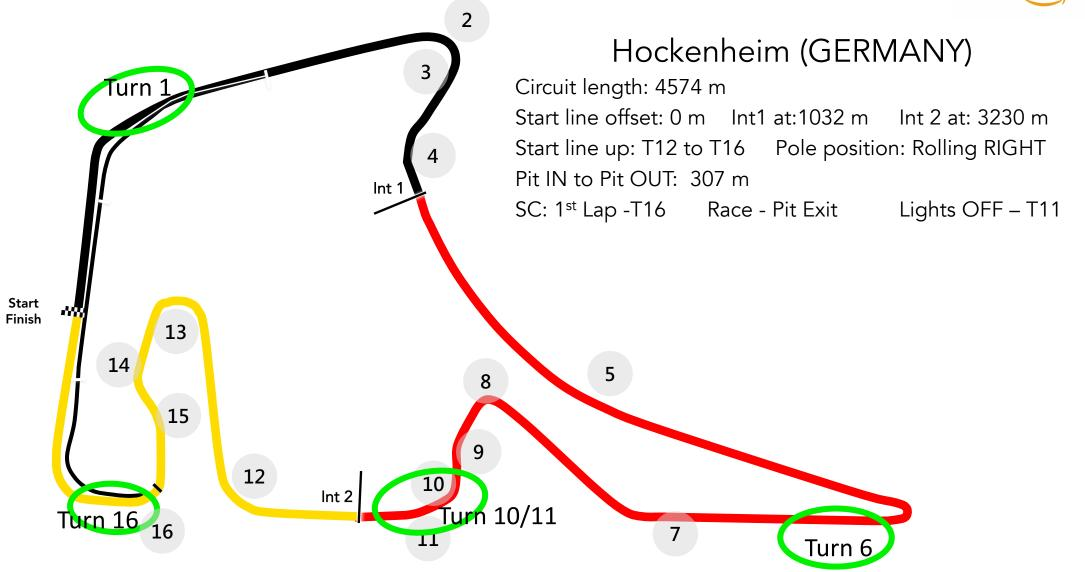






TRACK LIMITS





TURN 1

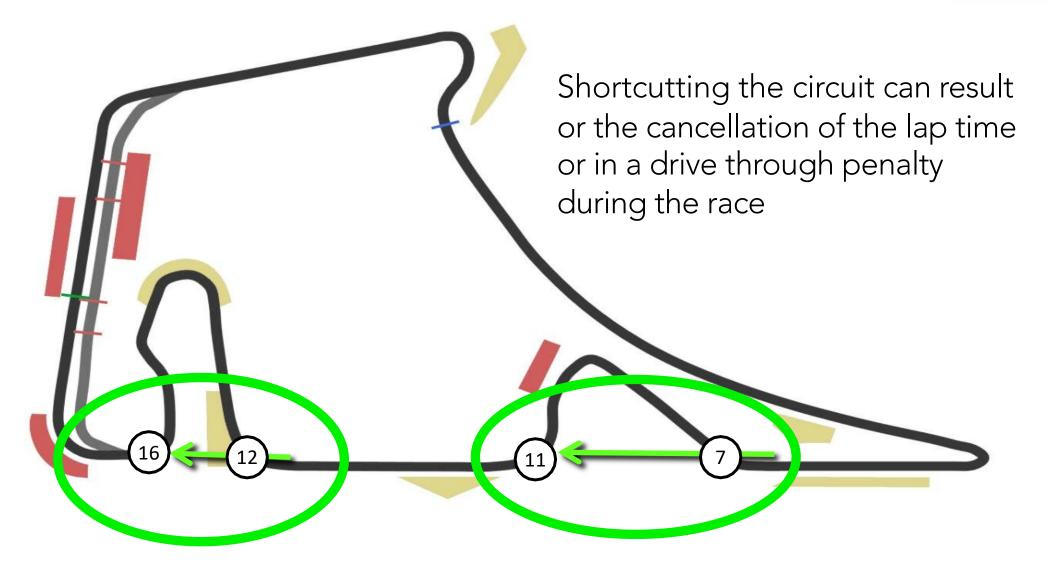






SHORT CUT T7 TO T11 AND T12 TO T16







FANATEC

WORLD CHALLENGE

POWERED aws

HAVE A GOOD WEEKEND AND A GREAT

RACE!