



WORLD CHALLENGE EUROPE

POWERED AWS


TEAM MANAGERS' BRIEFING

BRANDS-HATCH 2021





















BRANDS HATCH (ENGLAND)

Circuit length: 3916 m

Start line offset: - 30 m

Pole position: RIGHT

Int 1 at: 1113 m

Int 2 at: 2952 m

Safety Car:

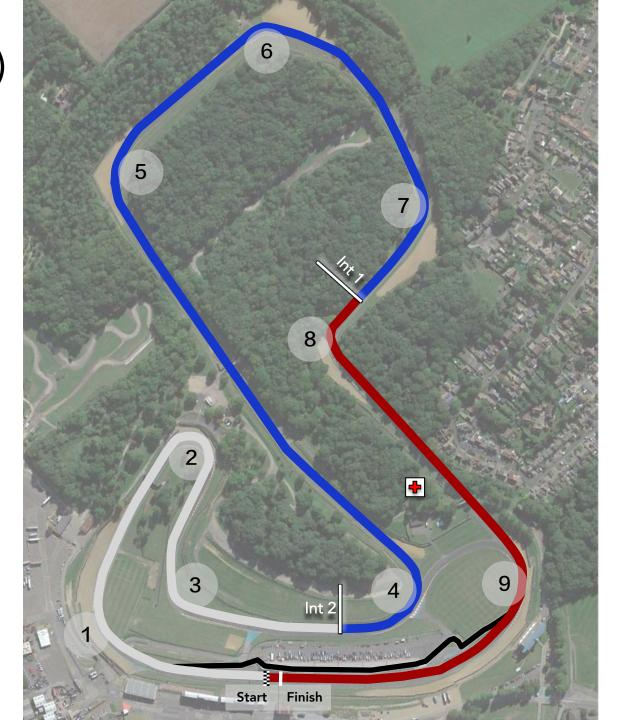
1st Lap T4 - T9

Race- T3

Lights OFF- T8

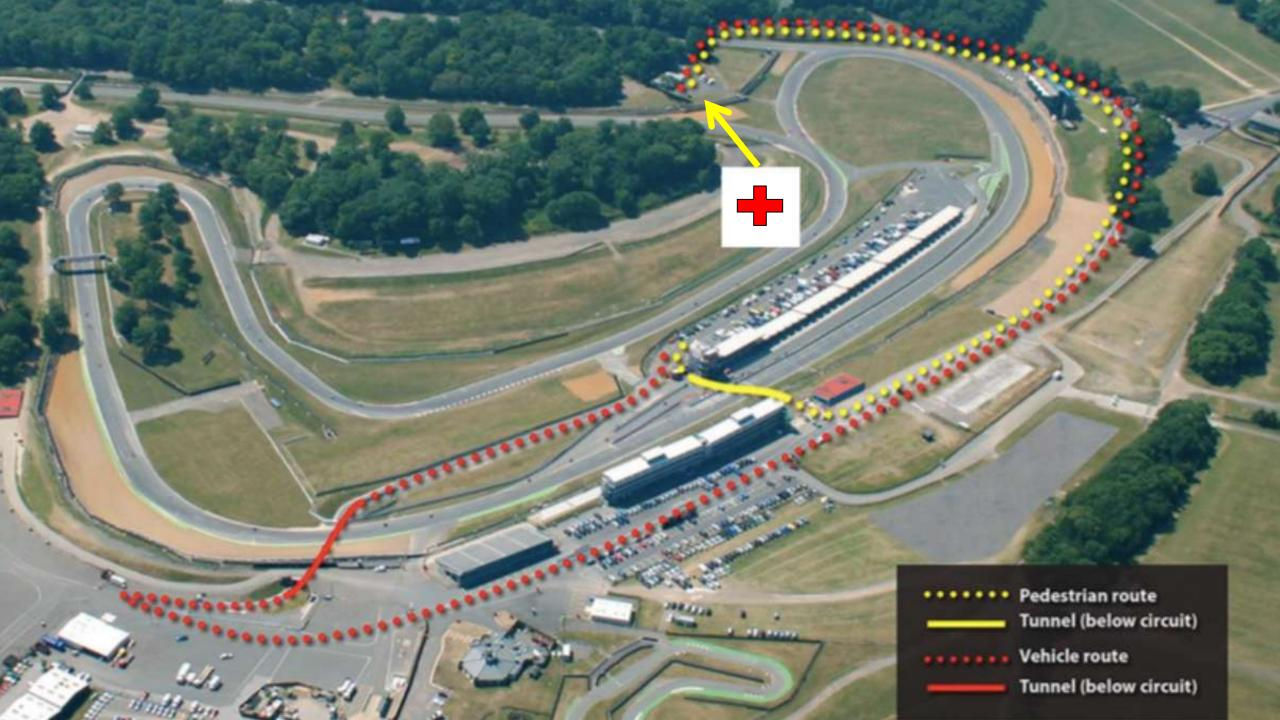
Start line up: T8 to T9

Pit IN to Pit OUT: 318 m



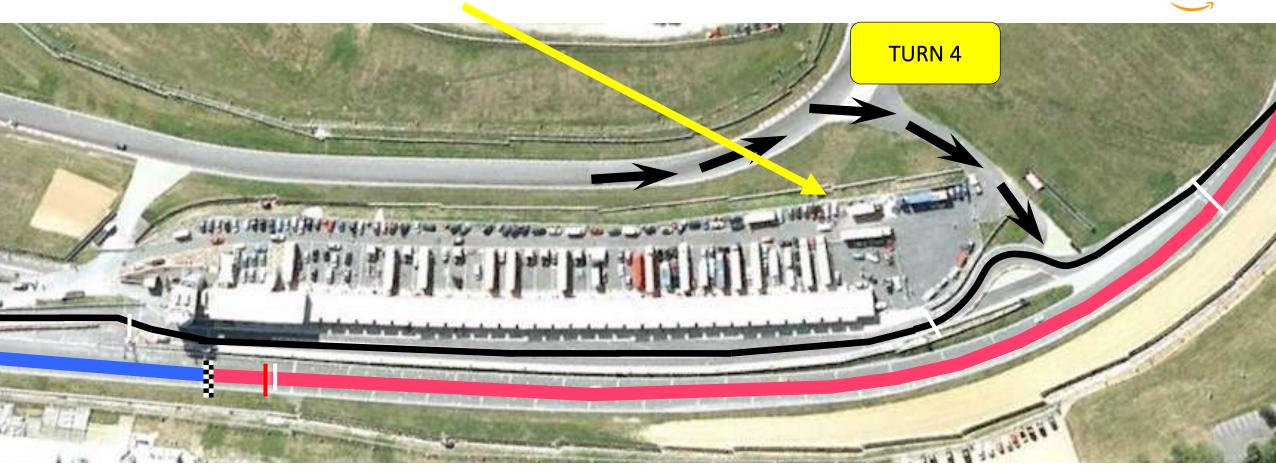






END OF THE SESSIONS







RACE DIRECTOR RADIO



- Race Control frequency: Race Control 10 468.375
- TEST 10 to 15 minutes before each session
- Answer "ok" + car # on the team messaging
- For a test or an issue contact the Pit Lane manager Ghislain VERRIEST





BRANDS HATCH (ENGLAND)

Circuit length: 3916 m

Start line offset: - 30 m

Pole position: RIGHT

Int 1 at: 1113 m

Int 2 at: 2952 m

Safety Car:

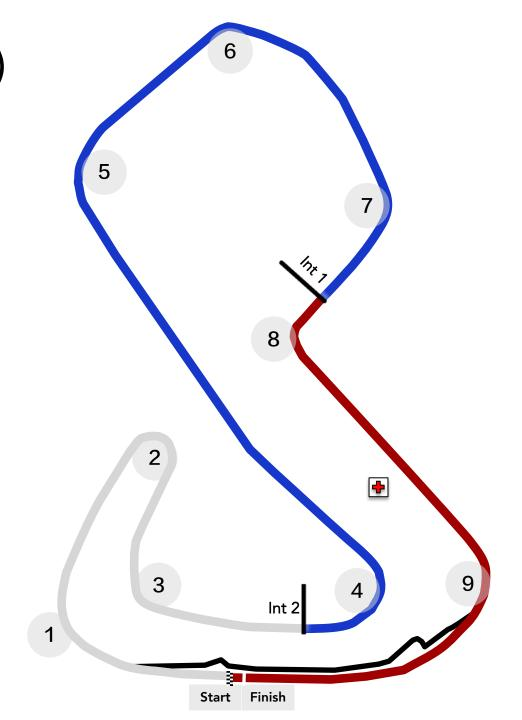
1st Lap T4 - T9

Race- T3

Lights OFF- T8

Start line up: T8 to T9

Pit IN to Pit OUT: 318 m








START & RED LINE








CONTROL & FINISH LINE








SIGNALING AREA AT THE LINE





ART 20.6 MIN PIT STOP TIME PRO-AM & AM



57 seconds Minus 1 sec – ONCE TBC by bulletin from the stewards

Min Drive through time: 22 seconds

Art 41.7.4: Qualifying: Q1 – Q2 is one session.

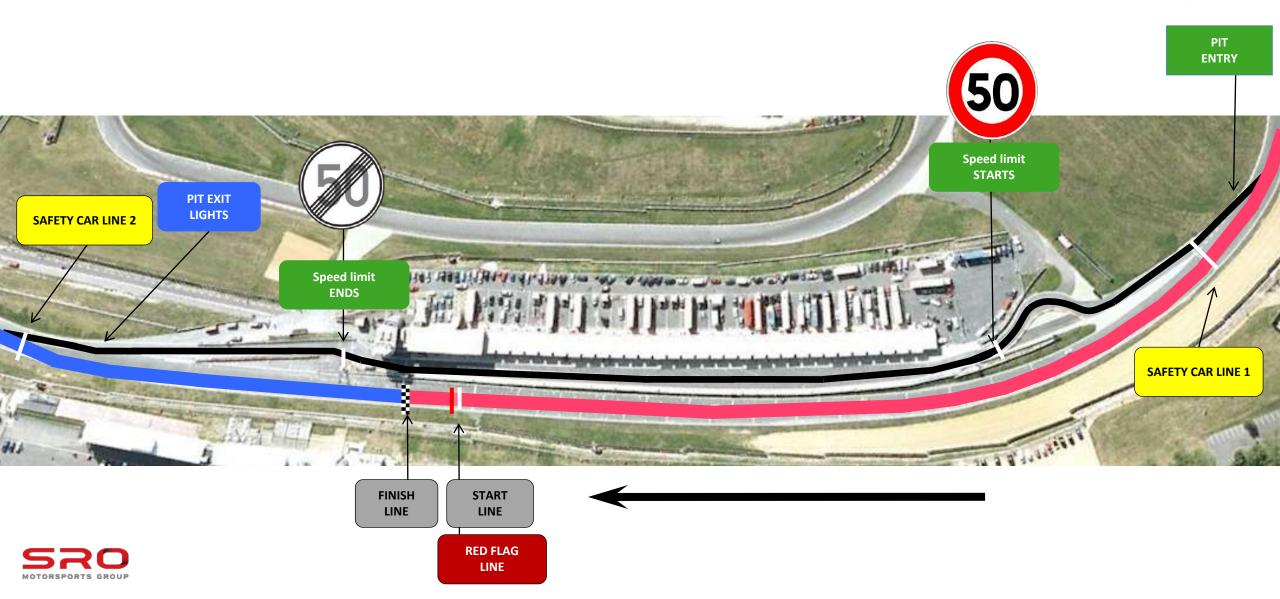
NO: fuel, computer, blowers, skates (end of session), external battery,

YES: driver, tyres, cleaning, tyre pressure, engine fluids ... repairs with permission of chief scrutineering.




PIT LANE





PIT ENTRY








PIT ENTRY SPEED LIMIT LINE







PIT LANE

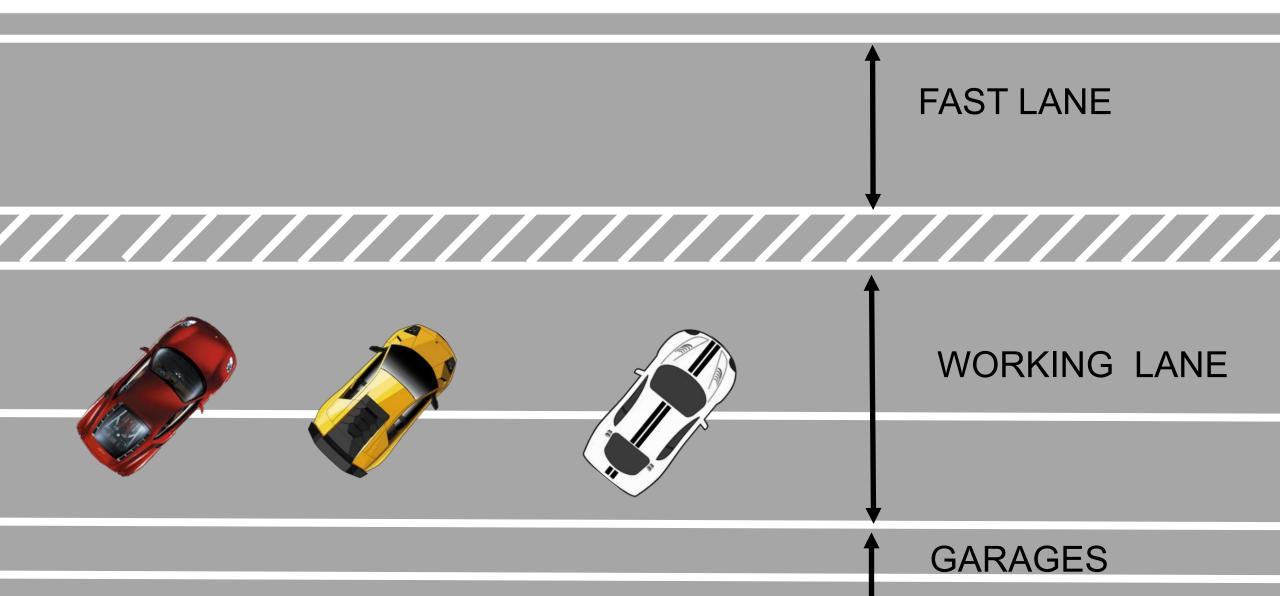






START OF ALL SESSIONS 45°





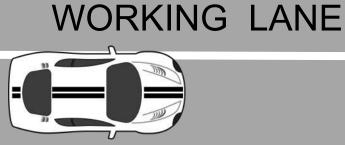
PIT STOP & RACE












GARAGES

PIT EXIT SIGNAL








PIT EXIT SPEED LIMIT LINE







PIT EXIT LIGHTS

Flashing Blue permanently








PIT EXIT WHITE LINE





































IN CAR MARSHALLING SYSTEM





System OK and stand by



System not OK please check Connection



RED Flag "BLINKING"



GREEN Flag - On during 10 Seconds







Yellow Flag in Sector x



Give back 1 (or 2) position(s)



IN CAR MARSHALLING SYSTEM





FCY in 20 Seconds



Countdown FCY in 10 - 9 - 8 - 7 - 6 - 5 - 4 - 3 - 2 - 1 NO OVERTAKING



(Yellow Blinking) - FCY NOW - 80 Km / Hr



SAFETY CAR



End of procedure - ON during 10 seconds





























































































































(Yellow Blinking) FCY NOW - 80 Km / Hr











Speed 80 Km/Hr - NO weaving (Zig Zag)

FCY followed by SC except during the three 1st laps where it will directly SC

SC gets the leader during the FCY

Countdown 20 seconds – marshalling system

- At 10 sec boards & lights No overtaking
- At 0 sec yellow flags & all cars at 80 Km/Hr
- RESTART on short notice 5, 4, 3, 2, 1 GREEN

OR







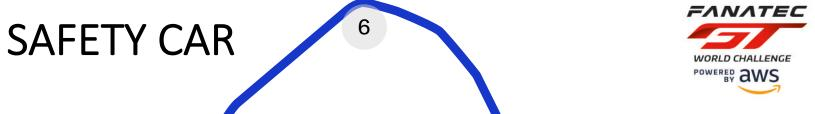


- The SC will come on track during the FCY without lights.
- SC gets the leader. If necessary it will overtake cars.
- No weaving, to avoid contact while the SC is overtaking
- "SC procedure" **SC**



- the SC will turn on its lights, all marshal posts will swap the FCY boards to SC
- All cars, in single file, must increase their speed to catch up the group
- End of procedure: "SC in this lap"
- "SC lights off" all signalling removed
- "Green" –no overtaking prior to pass the line

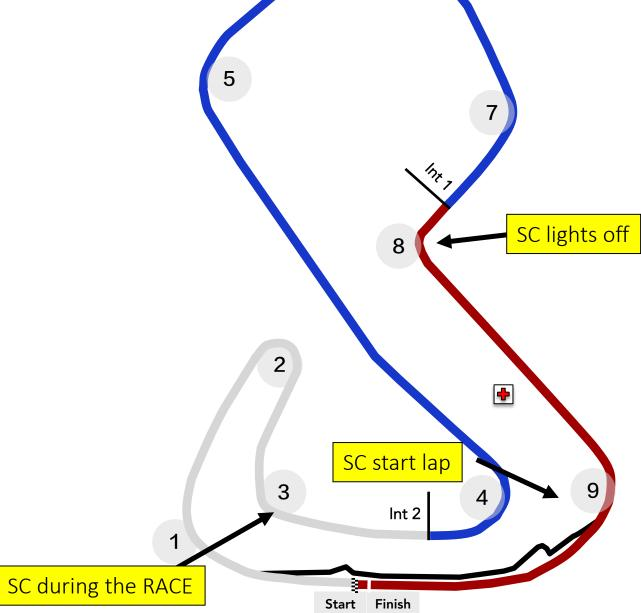




1st Lap T4 - T9

Race- T3

Lights OFF- T8





PIT EXIT LIGHTS DURING SC



Pit exit light remain **GREEN**

When the SC will pass the FINISH LINE, the pit exit light will turn **RED**

When last car in the group behind SC passes pit exit, the light will turn **GREEN** again



RED FLAG PROCEDURE





Slow down to 80 Km/Hr - NO overtaking – drive to pit lane

Free practices: Clock will NOT stop

Qualifying: Clock stops - lap time cancelled

Race: - Clock WILL stop - line up red line (start line) or follow the SC

- Order as when the red flag was declared

Parc-Fermé conditions - on the grid teams and officials ONLY

- Restart behind SC

If you enter the pits after the red flag: restart one lap later



RED FLAG PROCEDURE





During the pit window:

- Cars back to the pit Parc-Fermé conditions
- pit stop permitted, when done or if already done before RF: parc-fermé
- Marshals will call the cars to line up in the order at the line of the last full lap before the opening of the pit window



BLUE FLAG





- At ALL TIMES: displayed to a driver leaving the pits if traffic is approaching on the track.
- During PRACTICE: a faster car is close behind you and is about to overtake you.
- During the RACE: shown to a car about to be lapped, the driver concerned must allow the following car to pass at the earliest opportunity.



TRACK LIMITS TURNS 1, 2 & 3







TRACK LIMITS TURNS 1, 2 & 3








PARC -FERME





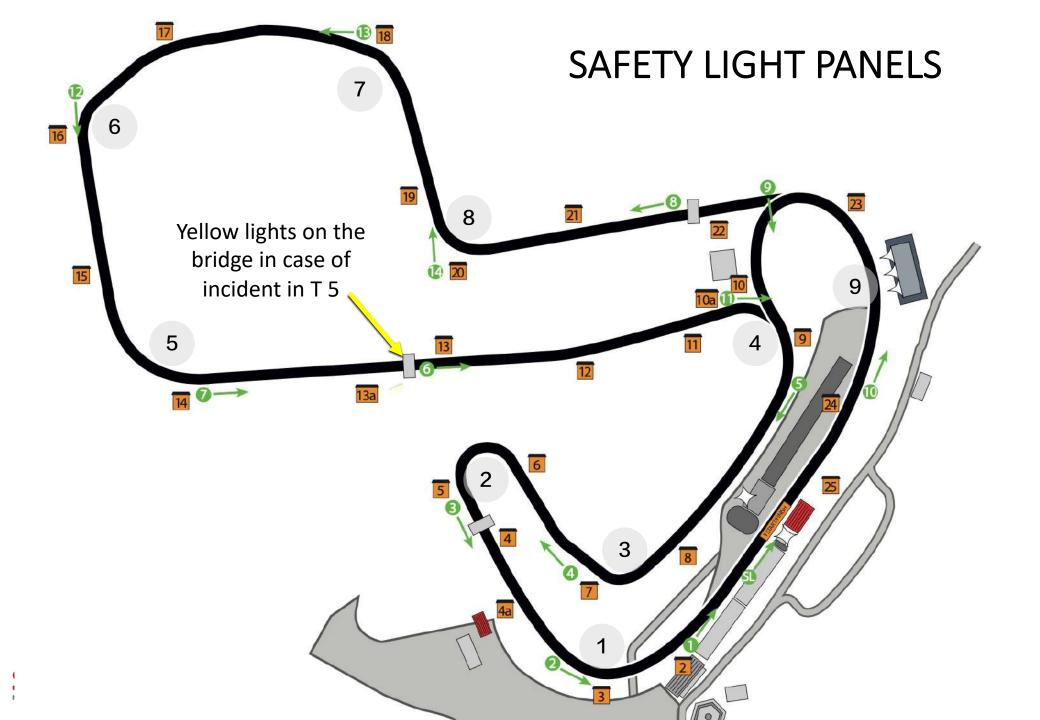


SAFETY LIGHT PANEL











OPENINGS FOR CARS & DRIVERS











POWERED AWS

EUROPE

HAVE A GOOD WEEKEND AND GREAT RACES!



















